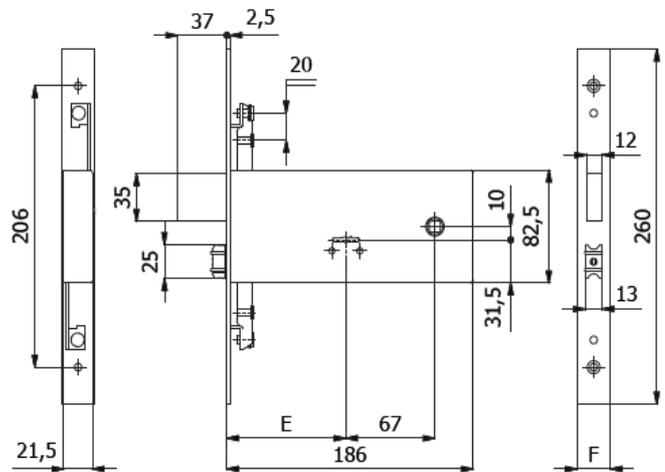




SCHEDA TECNICA

PARIDE



SERRATURA DOPPIA MAPPA 5965 OMEC



COD.	E	F		mandate throws	 kg		
5965	90	25	5100/06	4	1,29	1	5
5965/F22	90	22	5100/06	4	1,27	1	5
5965/1	Chiavi lunghe Long keys		5101/06	-	+ 0,01	-	-

WWW.FERRAMENTAPARIDE.IT